

International Baccalaureate® Baccalauréat International Bachillerato Internacional



Personal project An introduction





Why

Why is the personal project important?

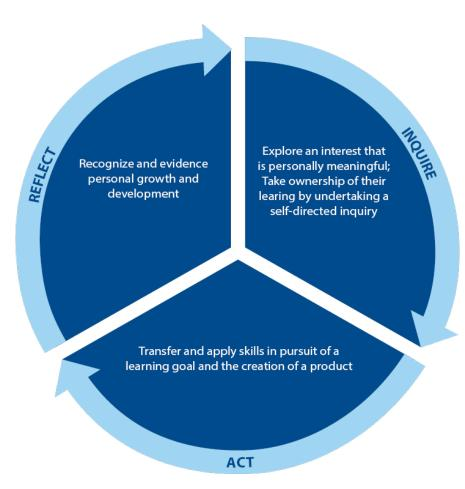


As today's MYP students mature, they will be increasingly called on to shape the world that they inhabit. To prepare students for this responsibility, middle level education must cultivate students' **motivation**, **agency** and capacity for **lifelong learning**.



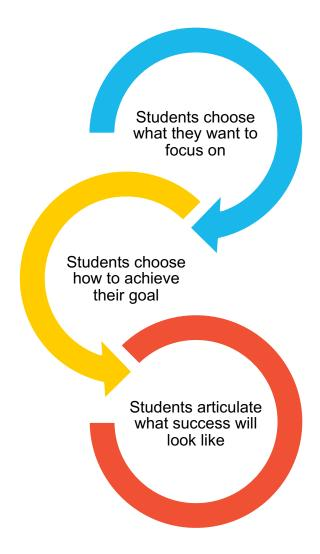
The personal project provides an opportunity for students to undertake an independent and age-appropriate exploration into an area of personal interest.

Through the process of **inquiry**, **action** and **reflection**, students are encouraged to demonstrate and strengthen their approaches to learning (ATL) skills.

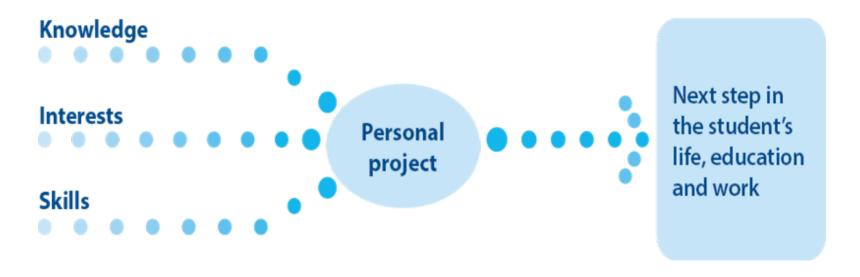




The **personal** nature of the project is important; the project allows students to explore an area that motivates and interests them.

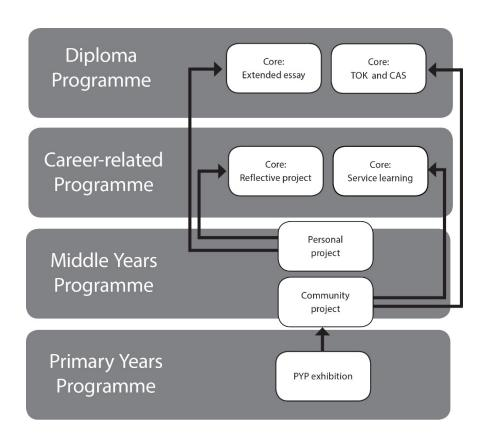






The independent nature of the project equips students to pursue meaningful goals in life, education and the workplace.

In the IB continuum



Like the PYP exhibition and the DP and CP cores, the personal project provides an excellent opportunity for students to demonstrate a consolidation of their learning in the MYP.



Imagine you were going to do a personal project.

What would it be about? Why?






Willow discusses her MYP personal project at Atlantic Community High School. She focused her project on swimming to develop her skills and share her passion for the water with other students.

MYP student Kamilla
Mazenhova chose to pursue a
service-oriented personal
project emphasizing the
application of "maker-centred"
learning to action. She
collaborated with blind
students at № 10 School in
Astana to create a new year
drama.



Rashed's personal project provides plans for a foldable system of housing that provides a better alternative to current shelters. The rigid and anchored structures are more sustainable, safer and better temporary solutions.






What

What is the personal project?



The personal project







The stages of the personal project

- Students set a learning goal.
- Students set a product goal.
- Students determine success criteria for their product.

Planning

Applying skills

- Students apply skills to achieve their learning goal.
- Students apply skills to achieve their product goal.

- Students reflect on the impact of the personal project.
- Students
 evaluate their
 product
 against the
 success
 criteria.

Reflecting



The goal

The goal consists of two interrelated components: a learning goal and a product.

The product is what you will **create** and the learning goal is what you want to **learn**.



The process

Students are expected to **document their process.** In this way, students
demonstrate their working
behaviours and academic honesty.
If students have documented their
process throughout, this should help
them to write their reflective report at
the end of the process.



The report

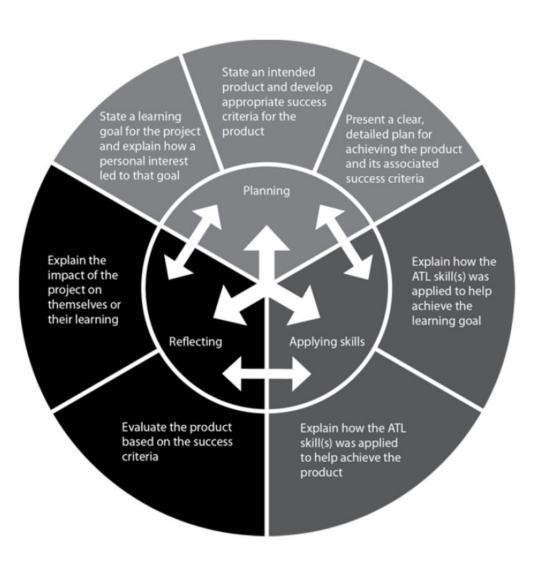
At the end of the process students document their learning in the personal project report. Here they reflect on their learning goal, the product, the skills developed as well as the impact and achievement of the project.

Planning	Applying skills	Reflecting
Students discuss what	Students show how	Students report on
they did in their project.	ATL skills contributed	why they did their
	to the learning goal and product.	project.



Assessment

The personal project is assessed by the school and verified by the IB. Students who complete the project get an IB-validated course result as evidence that they have met the objectives of the project.







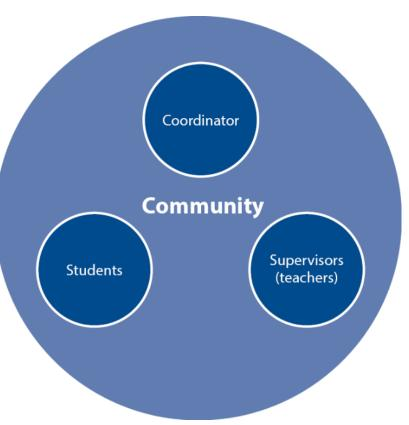
How

How is the personal project implemented?



The learning community supports the personal project

- Personal project coordinator
- Supervisor
- The community, including parents





The learning community supports the personal project

Project coordinator

- They support supervisors and students.
- They communicate expectations, timelines and procedures.
- They allocate a supervisor to each student.

Supervisor

- They provide guidance to students throughout the project.
- They verify the authenticity of the student's work.
- They assess the final project submission.

Community

- The librarian or resource specialist helps students with research.
- Students may seek advice from experts within or beyond the school community.



Questions?

